



## Let's Play Program

Why is Play Important

Where it All started

Playkits

How to Bring it All Together

What Does the Future Hold

# Why Play?



# Let's Play Begins





## The Grant/How it got put together

Grant Proposal by Anna Chenoweth & Heather Nelsen

Project Title: Get Ready for School with PLAY



<sup>\*</sup>Anna Chenoweth and Heather Nelsen, Mesa Public Library. 2019


## What Now?







# Cataloging Playkits



## Cataloging Playkits

Format: Kit

Title: Construction Site Kit

Publisher, Date: [China]: [Learning Resources], [2022]

Description: Construction Site Kit/Book- "Mighty, Mighty Construction Site or "Little Excavator," 6 piece set in clear plastic box with lid includes: saw, hammer,

screwdriver, wrench, drill, and toolbox.

Summary: Play-Kit container filled with age-appropriate materials for one child in your household to play with. Materials are appropriate for children 3-5 years

of age and are meant to be enjoyed with caregiver support. A guide is included with ideas for using the play kit materials.

Series: Mesa Public Library Stuff

Stuffbrary

Subjects: Stuff-brary

Construction play

Construction lab set.

Other Author: Learning Resources

Other Title: Play-kit

Notes: Play-kits #1-5 contain "Mighty, Mighty Construction Site." Play-kits #6-10 contain "Little Excavator."

Play-Kit must be returned to the Main Library directly to a staff member at the circulation desk. A library staff member will inventory the kit upon

return (contents are listed on the materials list in the kit). Notify staff if any of the parts are damaged or lost.

System Availability: 10

## What's Inside A Playkit



Construction kit

# Play Materials for programming





## The Importance of Imaginative Play!







Creating a play space!

## Interest Areas



House Area



Grocery Store



Blocks

## Interest Areas



Arts and Crafts




Light Table



Manipulatives

### Interest Areas



Dramatic Play – Theme Materials



Train Table



## Construction Site



Child putting his tools in his tool belt.



Building Blocks that look like real cinder blocks are a hit!



The magnetic tiles are very popular! These three made a great tower!









### Camping

Tents

Fishing pools w/magnetic fish

Plastic Bugs w/nets

Play smores and food w/fire

Toy lanterns w/ real light









### Veterinarian Office

Stuffed Animals

Animal Carrier

Grooming equipment

Veterinarian tools

Paper for prescriptions

Stickers

## Doctors Office



Baby Dolls & Doctors Kits with a variety of medical toys



Medical Carts for the patient




Blocks & Train Table



IIII











## What's Next



Busy Boards



Play Clothes



Sensory Play

## New Playkit Ideas

### MESA PUBLIC LIBRARY INSECTS **ACTIVITY IDEAS**



https://picklebums.com/be autiful-bugs-playdoughmats-free-printable/



https://www.themeasu https://www.fantasticfunandle redmom.com/a-mathgame-for-a-preschool-



arning.com/bug-play-dough-

invitation.html?utm\_medium





https://fromabcstoacts. com/bumblebee-count-



om/blog/2013/08/30/learn ing-monkeys-butterfly-

### MUSIC MUSIC **ACTIVITY IDEAS**



https://www.prekpages.com/song-cubes/



https://makeitloveit.com/10-ways-tomake-a-cardboard-guitar



https://teamcartwright.com/easymusical-instruments/



http://www.cphmusic.net/2012 /02/stick-k5-kids.html



day.com/easy-musicalsensory-bin-homemade-



https://www.pinterest.co m/pin/563018694917234/? nic\_v3=1a2PVSCWf

### SIMPLE MACHINES **ACTIVITY IDEAS**



https://buggyandb uddy.com/scienceping-pong-ball-







https://kidsactivitiesblog. com/12676/simplemachines-pulley



https://www.123 homeschool4me. com/simplemachineswedges-screws-

Screws ,d Wedges



https://www.coffeecupsandcrayons.com/ diy-catapults-for-kids/dd a little bit of body text



http://almostunschoolers.blogsp ot.com/2010/12/clothespinbutton-racer.html





